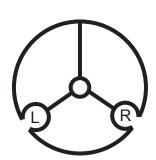
SOLID TECH

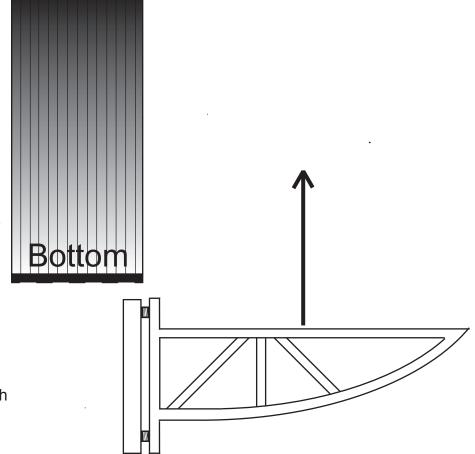
Mounting instructions for the Hybrid Rack when the shelves are top mounted

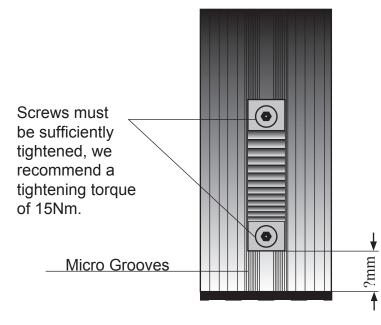
1.



If a single section rack is to be mounted, half of all cornerpillars shall have the shelfbracket(s)mounted to the left (L) slot and the other half to the right (R) slot.

If a multiple section rack is to be mounted a certain amount of corner-pillars shall have shelf-brackets mounted to both the left and right slot





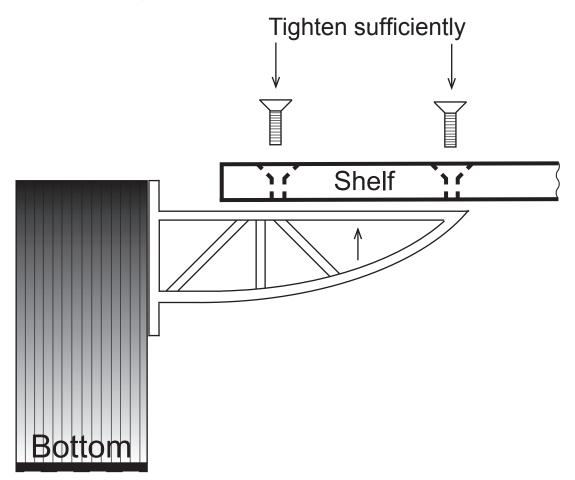
ATTENTION!

Carefully measure and place the shelf bracket(s) at its intended height (?mm) from the bottom and at first apply a very light tension to the two screws, then care-

fully align the shelf bracket in a <u>perfect</u> straight line with the corner-<u>pillars</u>, using the micro grooves as guide lines.

When the shelf bracket is properly adjusted then tighten the two screws fully (15Nm).

2.



Attention!

Mount the corner-pillar and shelf-bracket-assembly to the shelf at its correct corner.

